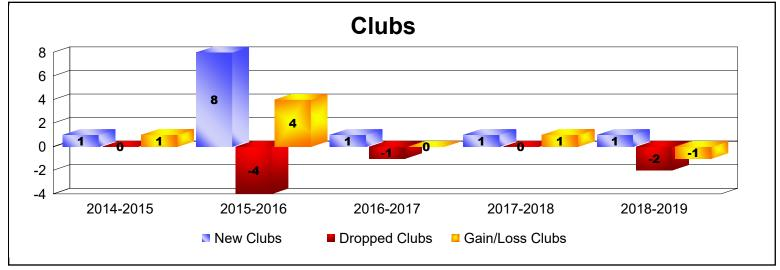
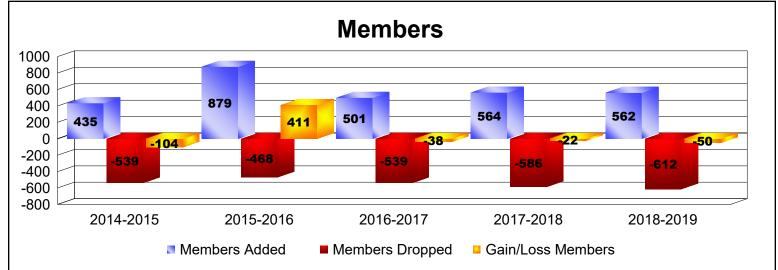
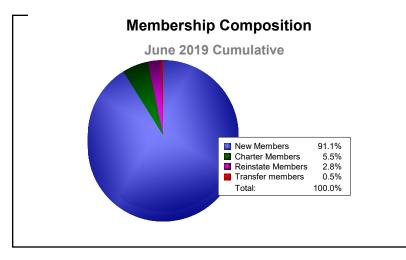
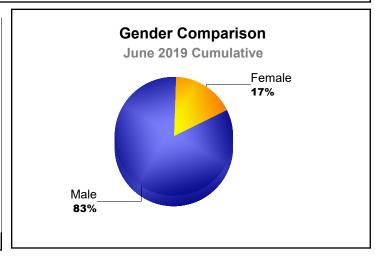
District 356 D As of June 2019 Cumulative

| Year | New Clubs | Dropped Clubs | Gain/ Loss Clubs | New Members | Charter Members | Reinstate Members | Transfer Members | Total Member Added | Total Members Dropped | Gain/ Loss Members |
|-----------|--------------|------------------|------------------------|----------------|--------------------|----------------------|---------------------|--------------------------|-----------------------------|--------------------------|
| 2014-2015 | 1 | 0 | 1 | 388 | 28 | 18 | 1 | 435 | -539 | -104 |
| 2015-2016 | 8 | -4 | 4 | 535 | 328 | 14 | 2 | 879 | -468 | 411 |
| 2016-2017 | 1 | -1 | 0 | 439 | 46 | 8 | 8 | 501 | -539 | -38 |
| 2017-2018 | 1 | 0 | 1 | 494 | 57 | 11 | 2 | 564 | -586 | -22 |
| 2018-2019 | 1 | -2 | -1 | 512 | 31 | 16 | 3 | 562 | -612 | -50 |
| Average | 2 | -1 | 1 | 474 | 98 | 13 | 3 | 588 | -549 | 39 |









MBR0065 Page 1 of 1 10/23/2019 1:29:20PM